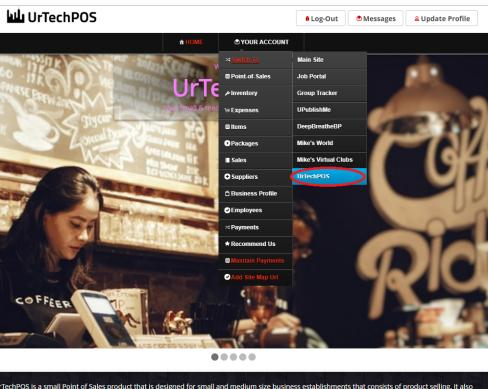
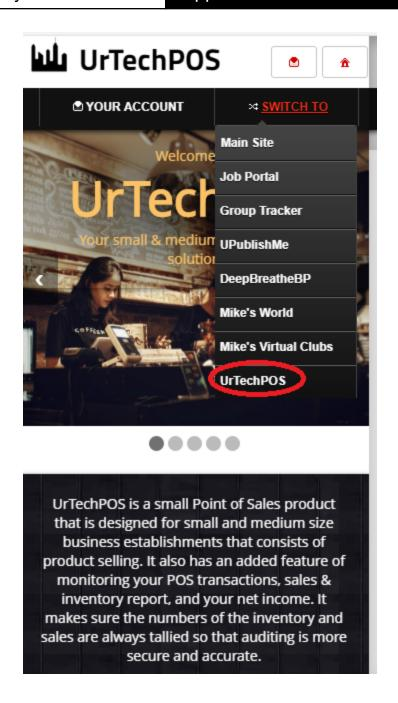
1. Go to the UrTechPOS website:

### a. Desktop



TechPOS is a small Point of Sales product that is designed for small and medium size business establishments that consists of product selling. It also as an added feature of monitoring your POS transactions, sales & inventory report, and your net income. It makes sure the numbers of the inventory and sales are always tallied so that auditing is more secure and accurate.

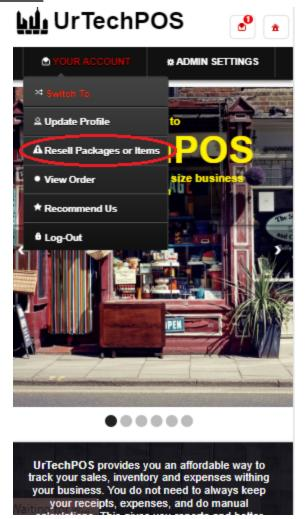
### a. Mobile Devices



- 2. Click Resell Packages and Items from the menu:
  - a. Desktop

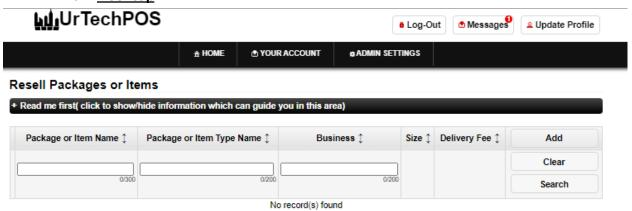
# 

#### b. Mobile Devices

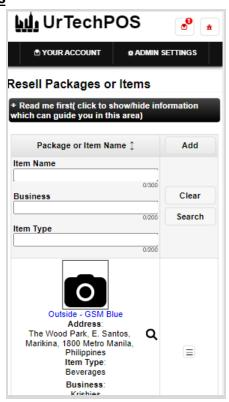


- 3. Reselling packages helps you gain extra income by selling products from other businesses. Please take note of below:
  - Add button adds a Product to resell
  - Edit button updates/changes existing product
  - **Delete** button deletes existing product

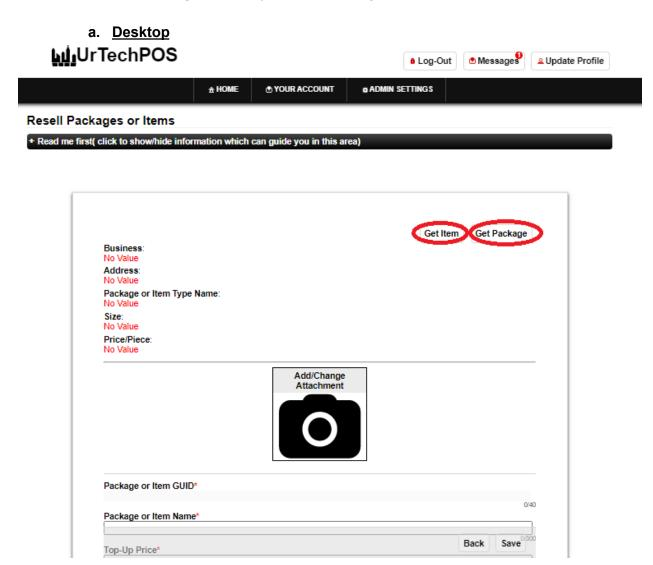
#### a. Desktop



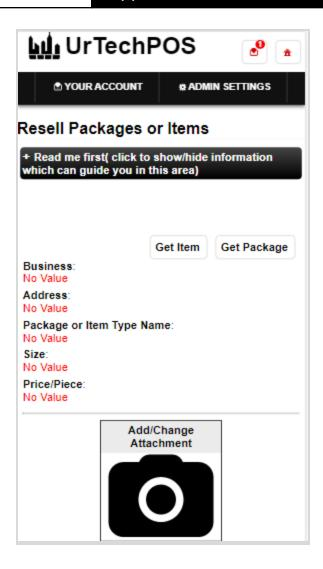
#### b. Mobile Devices



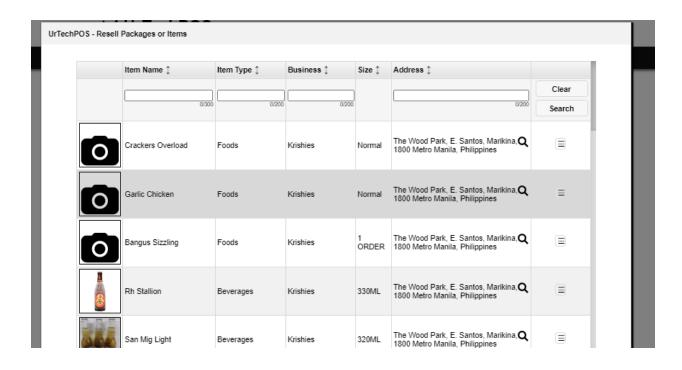
- 4. Once you click the **Add** or **Edit** Button, it will take you to this page. Information about the Product you want to resell. Please fill in the entries
  - Get item will take you to the item selection of product
  - **Get Package** will take you to the package selection of products to resell



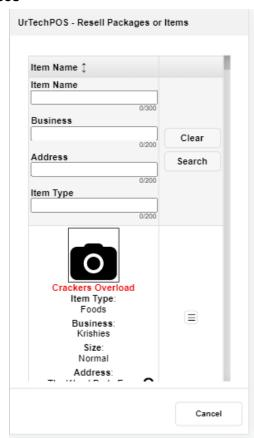
b. Mobile Devices



- 5. Once you click the **Get item option**, it will take you to this page. A selection of item or products that you would like to resell
  - a. Desktop

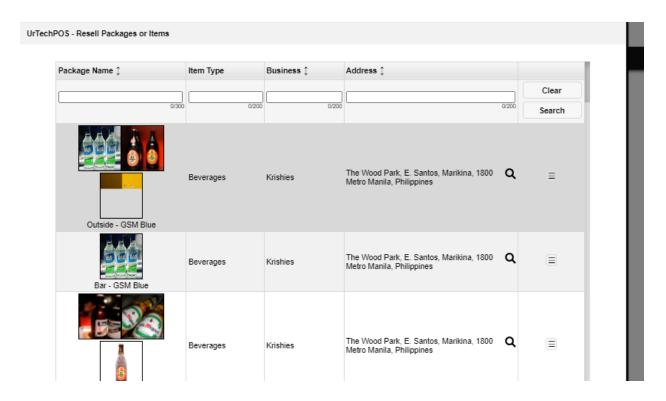


#### b. Mobile devices

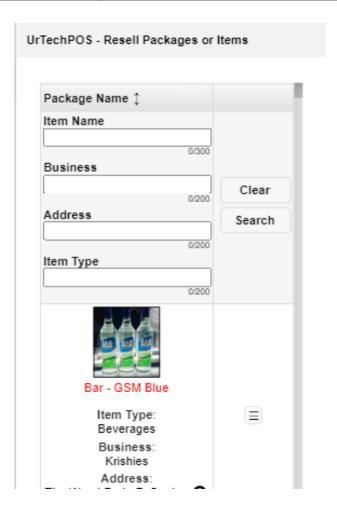


6. Once you click the **Get Package option**, it will take you to this page. A selection of item or product packages that you would like to resell.

#### a. Desktop



b. Mobile devices



7. Once your done you can check the items you resell on the Inventory, items or on the UrTechShop website.